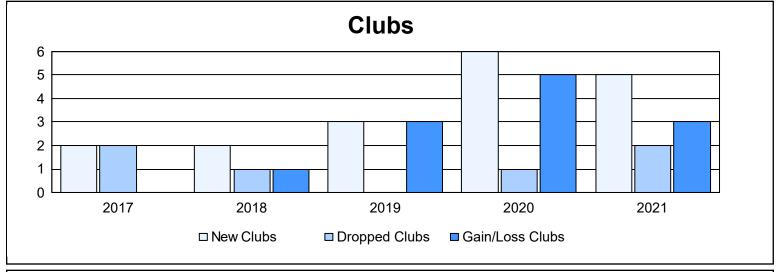
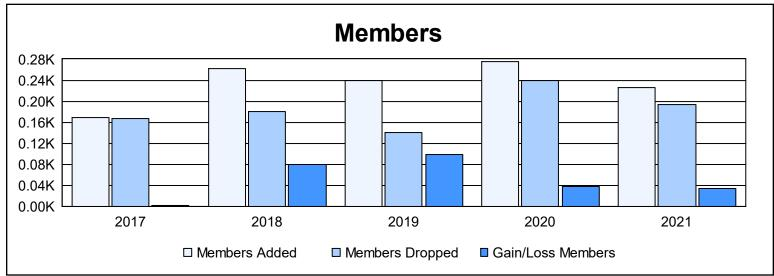
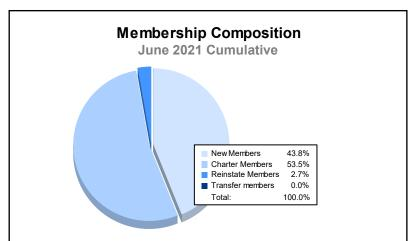
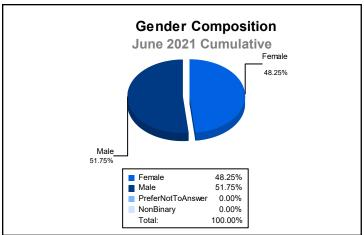
District 124 As of June 2021 Cumulative

Year	New Clubs	Dropped Clubs	Gain/ Loss Clubs	New Members	Charter Members	Reinstate Members	Transfer Members	Total Member Added	Total Members Dropped	Gain/ Loss Members
2016-2017	2	2	0	118	46	2	3	169	167	2
2017-2018	2	1	1	181	75	3	2	261	181	80
2018-2019	3	0	3	153	83	0	4	240	141	99
2019-2020	6	1	5	111	156	7	2	276	239	37
2020-2021	5	2	3	99	121	6	0	226	193	33
Average	4	1	2	132	96	4	2	234	184	50









MBR0065 Page 2 of 2 6/7/2022 2:06:55PM